allontAniamo i rischi rimAniamo protetti

edition 2020



Associazione Nazionale fra le Imprese Assicuratrici



Ania





01	INSURANCE: FUNDAMENTAL TOOL FOR THE PROTECTION OF HOUSEHOLDS AND UNDERTAKINGS
02	INSURANCE INVESTMENTS ARE A SUPPORT FOR THE STATE AND A DRIVER FOR THE REAL ECONOMY
03	LIFE INSURANCE
04	INSURANCE PROTECTING PROPERTIES AND CAPITALS
05	PROTECTION GAP IN THE FIELD OF HEALTH INSURANCE
06	INSURANCE PROTECTION AGAINST CYBER RISK
07	COMPULSORY MOTOR THIRD PARTY LIABILITY INSURANCE (MTPL)
08	MOTOR INSURANCE FOR ACCESSORY GUARANTEES
09	INSURANCE AND ITS CONTRIBUTION TO PUBLIC FINANCE
10	THE SOUNDNESS OF THE ITALIAN INSURANCE BUSINESS
11	INSURANCE AND THE HUMAN RESOURCES
12	HOW CUSTOMERS PURCHASE AN INSURANCE COVER
13	INSURANCE WORLDWIDE
14	LETTER OF THE PRESIDENT

All the material of this publication is the object of exclusive rights of the National Association of Insurance Companies (ANIA) with headquarters in Rome, Via di San Nicola da Tolentino n. 72. It is therefore forbidden any copy or reproduction, even partial, in any way and form without the written authorization of ANIA.

INSURANCE: FUNDAMENTAL TOOL FOR THE PROTECTION OF HOUSEHOLDS AND UNDERTAKINGS

he main target of all insurance covers is to help individuals and undertakings to recover when an unpredictable event affects the assets, properties or life of an individual. Uncertainty does not concern only the fact that a damage may occur, it also concerns the time in which such damage will manifest and to be unknown is, above all, the extent of the loss which, in most cases, will go beyond any saving or wealth that a person may have accumulated. This is the reason why insurance is an essential component of the financial planning of households or companies: it allows to mitigate losses, to promote financial stability and commercial activities, which in turn translate into economic growth and development. Therefore, insurance plays a crucial role in the sustainable growth of an economy.

To compensate for expenses incurred after an accident, the death of a loved one, or a disability, insurance companies transfered on average around 150 billion euros to their policyholders during 2019, or, in perhaps more intuitive and understandable terms, more than 17 million euros per hour.

MOTOR THIRD PARTY LIABILITIES n. of events reported per hour 245 compensated amounts per hour € 1,215,000 PERSONAL ACCIDENTS n. of events reported per hour 40 compensated amounts per hour € 150,000

GENERAL LIABILITY n. of events reported per hour 37 compensated amounts per hour € 205,000



PLAY

MOTOR ACCESSORY GUARANTEE (FIRE, THEFT AND KASKO) n. of events reported per hour 130 compensated amounts per hour € 200,000

Ania

Ania

HERE ARE SOME EXAMPLES OF THE PROBLEMS SOLVED BY INSURANCE COMPANIES IN THE SPACE OF AN EPISODE OF A TV SERIES



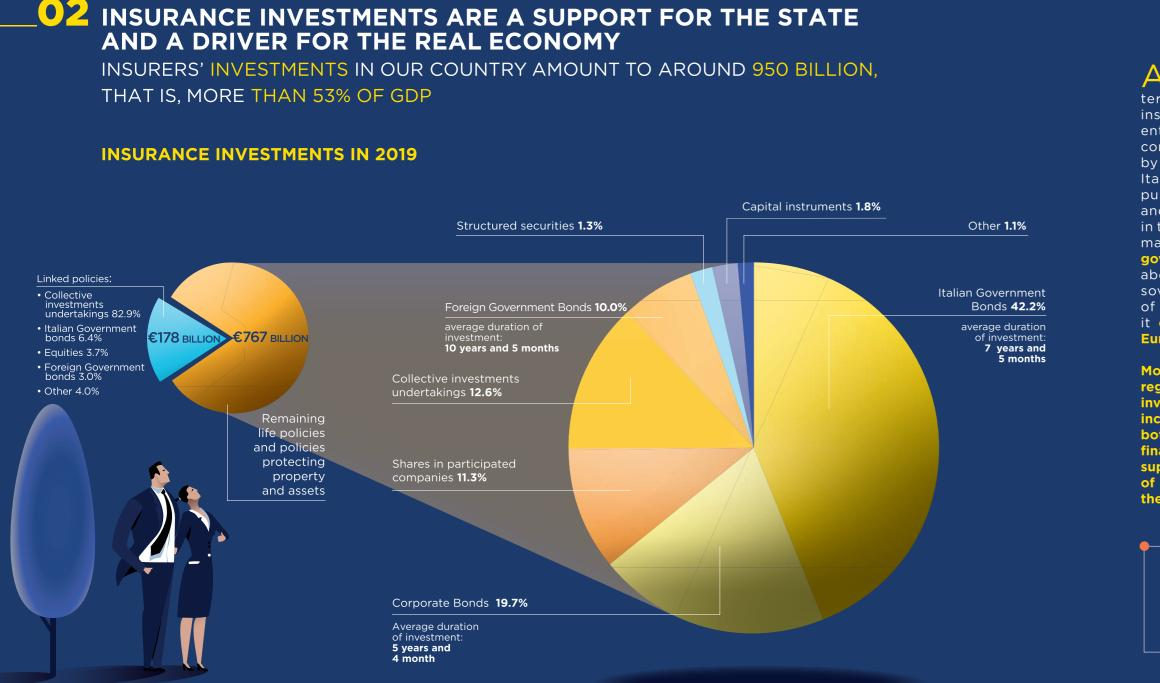
HEALTH n. of events

reported per hour 840 compensated amounts per hour € 225,000

GOODS IN TRANSIT

n. of events reported per hour 3 compensated amounts per hour € 16,000 STOP LIFE INSURANCE n. of events reported per hour 610 compensated amounts per hour • surrenders € 5,180,000 • capitals and annuities € 2,070,000 • death/disability € 1,100,000

HAIL
n. of events reported per hour
45
compensated amounts per hour
€ 45,000



Ania

Ania

COMPARISON BETWEEN THE DIFFERENT TYPES OF INSURANCE 02 INVESTMENTS IN EUROPE (EXCEPT LINKED POLICIES)

As a result of the prudential and longterm investments that must be made by insurance companies to guarantee savings entrusted to them, insurance companies convey a significant part of these resources Collective investments undertakings 22.7% by purchasing government bonds, mainly Italian - the insurance sector thus supports public debt even in times of severe crisis and during the acute phases of turbulence in the financial markets. In 2019 investments made by Italian insurance companies in government bonds amounted to 400 billion, about 320 billion of which refer to Italian sovereign debt. The incidence of this type of investment is far higher in Italy, where it equals to 52%, than it is on average in Europe (31%).

Moreover, as a consequence of a new regulatory framework that fosters innovative investments, the insurance industry is increasing the share of resources destined both to support the real economy (with the financing of non-financial companies) and to support infrastructure projects, with the aim of promoting a sustainable development of the economy.

AVERAGE OF THE EU COUNTRIES ANALYZED

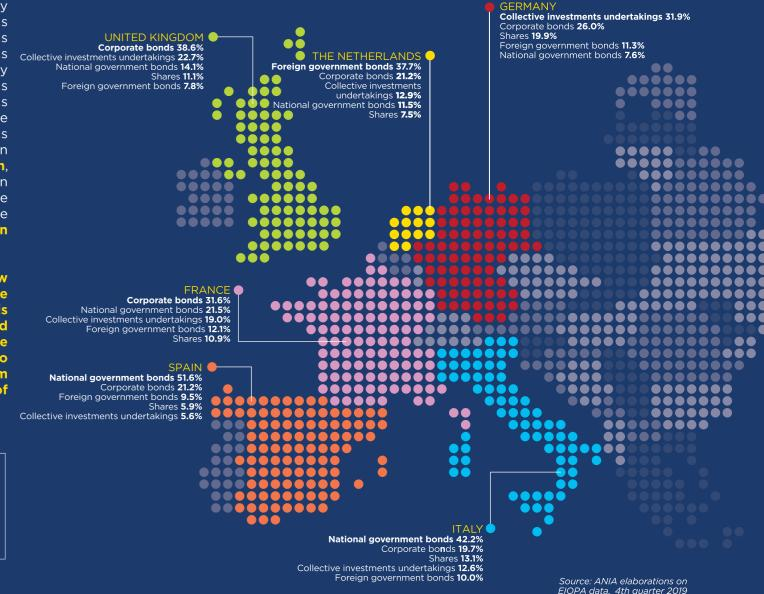
Collective investments undertakings 22.0%

Corporate bonds 28.6%

Shares **13.6%**

National Government Bonds 24.8%

Foreign Government Bonds 6.6%



03 LIFE INSURANCE

Life insurance plays a dual role: on the one hand, it represents an alternative saving tool through which families invest their savings and accumulate capital and, on the other hand, it constitutes a real umbrella of protection against adverse financial consequences resulting from events connected with human life, such as interrupting income streams due to the premature death of a family member or to the survival beyond one's financial means.

Insurance companies offer multiple life insurance products that respond to different savings or security issues and that are often related to the different stages of an individual's active life: for example, at the beginning of a career it is easier to accept a higher volatility in exchange for higher yields in average, and also, with the growth of the family, it is preferable to opt for products with a higher guaranteed yield, accepting lower interest rates.

TERM LIFE INSURANCE POLICIES

Fiscal benefits:

Premiums are deductible for 19% up to a limit of 530 euros. In the event of death of the insured, the benefits paid are exempt from the inheritance tax.

Possibility of terminating the contract early : NO

Guaranteed yield: NO

LONG TERM CARE **INSURANCE POLICIES**

Fiscal benefits: Premiums are deductible for 19% up to a limit of 1.291 euros. The benefits paid do not constitute taxable income.

Possibility of terminating the contract early: NO

Guaranteed yield: YES





INDIVIDUAL AND COLLECTIVE UNIT-LINKED POLICIES SUPPLEMENTARY PENSION SCHEMES

Fiscal benefits: premiums paid reduce taxable income in the limit of 5.164 euros. The benefits paid are taxed at a favorable rate of 15%

Possibility of terminating the contract early: YES, only for certain particular cases (unemployment, permanent disability, loss of participation requirements, etc.).

Guaranteed yield: there may be a quaranteed vield.

ASSET MANAGED €61 BILLION INDIVIDUAL PENSION SCHEMES

Fiscal benefits:

In the event of death of the insured, the benefits paid are exempt from the inheritance tax.

Possibility of terminating the contract early : YES

Guaranteed yield: NO



WITH PROFIT LIFE **INSURANCE POLICIES**

Fiscal benefits:

ASSET

MANAGED €557

BILLION

LIFE INSURANCE

POLICIES

In the event of death of the insured, the benefits paid are exempt from the inheritance tax.

Possibility of terminating the contract early: YES

Guaranteed yield: YES, a guaranteed vield is expected. recognized year by year or at termination of the contract.

MORE THAN

€773

BILLION

HOUSEHOLDS' FINANCIAL ACTIVITIES

BY LIFE INSURANCE /GDP

1999

12%

1999

2003

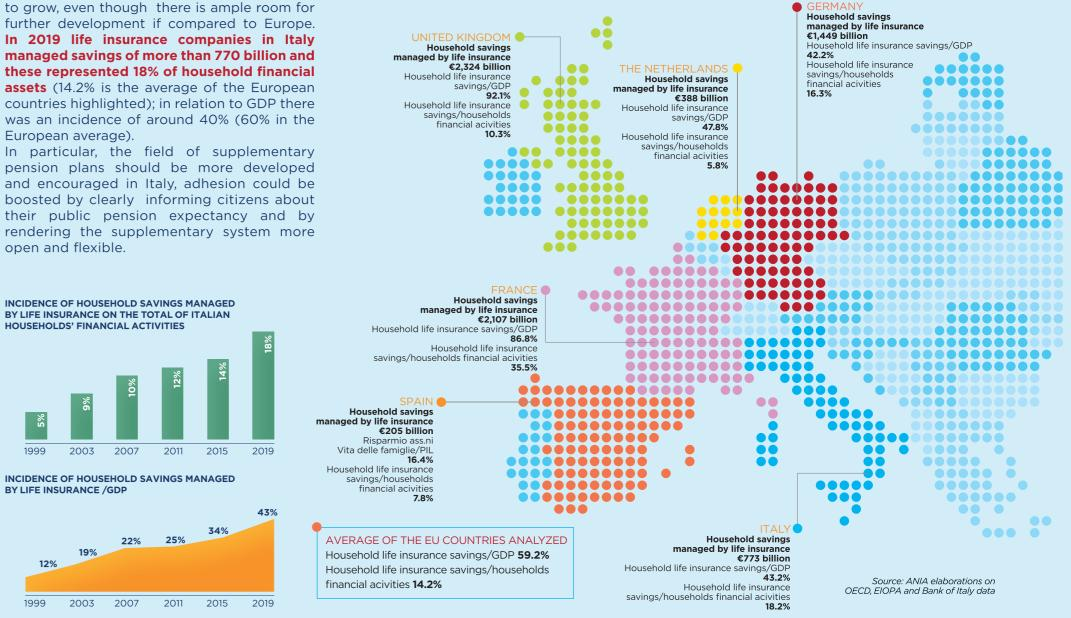
2007

Ania

DIFFUSION OF LIFE INSURANCE: A EUROPEAN COMPARISON **03**

he weight of life insurance in Italy continues to grow, even though there is ample room for further development if compared to Europe. In 2019 life insurance companies in Italy managed savings of more than 770 billion and these represented 18% of household financial assets (14.2% is the average of the European countries highlighted); in relation to GDP there was an incidence of around 40% (60% in the European average).

In particular, the field of supplementary pension plans should be more developed and encouraged in Italy, adhesion could be boosted by clearly informing citizens about their public pension expectancy and by rendering the supplementary system more open and flexible.



04 INSURANCE PROTECTING PROPERTIES AND CAPITALS

he fundamental aim of insurance protecting properties and capitals is to preserve companies and households against unpredictable events with financial implications that could be significant to the point of leading to the interruption of a company's productive activity or to put a family in a situation of serious economic hardship. In this sector, it is estimated that in Italy half of the total premium income comes from insurance coverage for corporate and commercial customers and the other half from coverage for individuals and households.

There are many forms of guarantees offered by insurance companies to their customers.

Insurance to protect property or capitals: it quarantees the compensation for damage that affects a fixed property or set of properties. This includes, for example, fire insurance (for the home, or for a company), theft insurance (for assets in private homes or in commercial or public activities), insurance to protect properties against unpredictable events (damage to machinery and industrial plants) or against natural events (such as hail and natural disasters):

Personal insurance: it guarantees compensation for damage to the person resulting from physical injury (accident) or illness, which causes death, permanent disability or temporary disability;

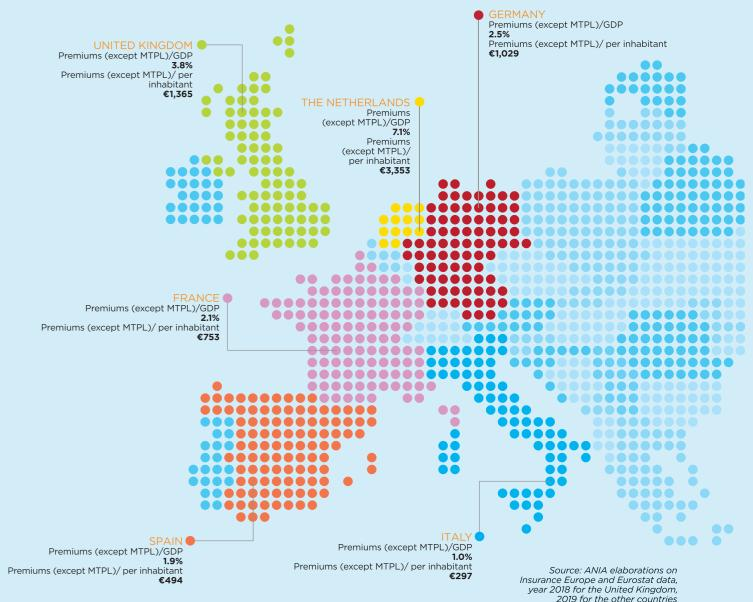
Insurance on capitals: the insured protects himself against the risk of occurrence of a debt for damages unintentionally caused to third parties. The evolution of economic life gives constantly rise to new types of liability, which in turn give life to the need for previously unknown coverings, just think of the responsibilities of hospitals, building manufacturers, producers, company directors and officers.

	PREMIUM VOLUME	% PREMIUMS DI	ERIVING FROM:
Personal Accidents	€3.2 billion	30.0%	70.0%
General Liability	€3.2 billion	55.0%	45.0%
Health	€3.1 billion	75.0%	25.0%
Other damage to property	€3.0 billion	50.0%	50.0%
Fire	€2.6 billion	45.0%	55.0%
Other non life classes	€1.9 billion	30.0%	70.0%
Credit and Suretyship	€0.5 billion	90.0%	10.0%
Marine & Transport	€0.4 billion	95.0%	5.0%
TOTAL	€17.9 billion	50.0%	50.0%

DIFFUSION OF POLICIES PROTECTING PROPERTIES **04** AND CAPITALS: A EUROPEAN COMPARISON

In the field of insurance for the protection of properties, health and capitals (except motor insurance), in Italy there is a clear insurance cover gap compared to the other main European countries: the incidence of premiums (except MTPL) on GDP in Italy is equal to 1.0% compared to a European average of 2.7% and the average premium per inhabitant in our country is less than one third of that of the countries analyzed.

The lower diffusion of insurance coverage is an element of weakness for the entire country. In this context it is necessary to implement an integrated system between public and private that allows a more equitable and efficient management of the various types of risk, in particular for insurance covers against the risks of labor, health, capitals, natural disasters.

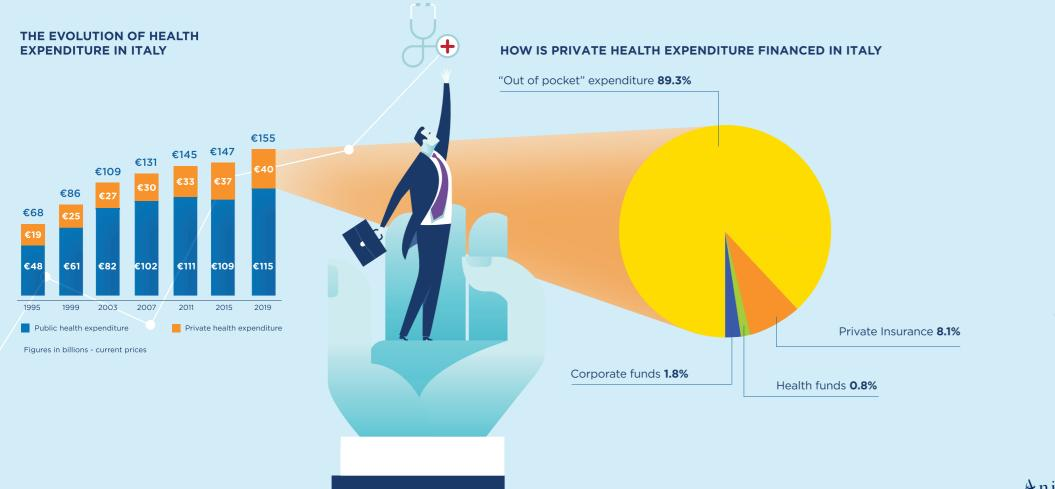


AVERAGE OF THE EU COUNTRIES ANALYZED Premiums (except MTPL)/GDP 2.7% Premiums (except MTPL)/ per inhabitant €955

05 PROTECTION GAP IN THE FIELD OF HEALTH INSURANCE

One of the most significant items of cost in the Italian Government budget derives from health expenditure which in 2019 (as in 2018) in Italy reached 115 billion (6.5% of GDP) and whose cost is destined to increase (it was about 5% of the GDP twenty years ago), mainly due to the aging of the population and the increase in chronic degenerative diseases. In this context, the health expenditure that individuals and families support privately grows constantly and now amounts to 40 billion. The lack of insurance cover for medical care is evident if you think that just 8% of these private costs are attributable to insurance and 2.6% to funds and private healthcare.

The remaining part, 36 billion (about 90%), is paid each year by Italian households out of their own pockets and this makes them more fragile and exposed to unexpected disbursements which, in some cases, become unsustainable.

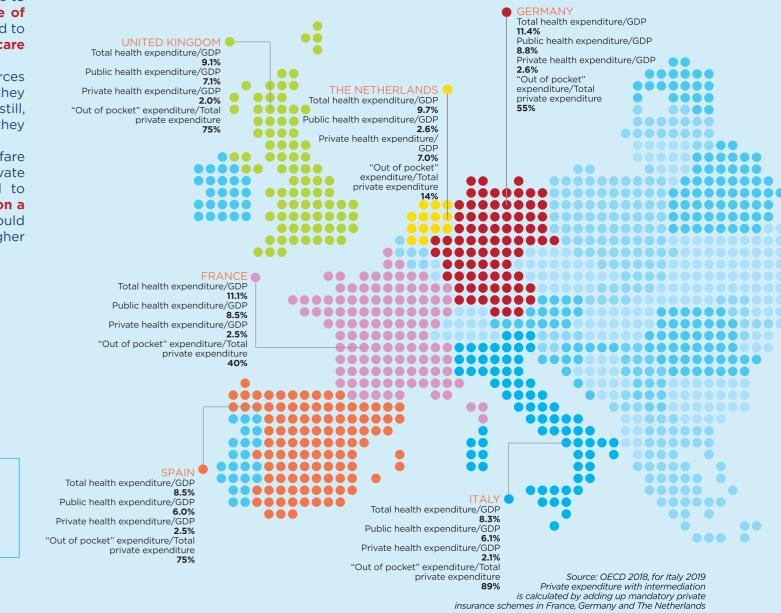


HEALTH EXPENDITURE: A EUROPEAN COMPARISON **05**

In the European comparison, Italy appears to be the country with the highest **incidence of families using their savings** (89% compared to an average of 56%) **to cope with medical care and expenses.**

This aspect is socially unjust, because it forces people to choose between paying (when they are in a position to do so) or, more serious still, renouncing to medical treatments when they are more fragile.

It would be profitable to study a new welfare model that best combines public and private resources, with a broader role assigned to complementary health care which, **based on a mutuality principle**, typical of insurance, would ensure greater equality for citizens and higher levels of protection for patients.

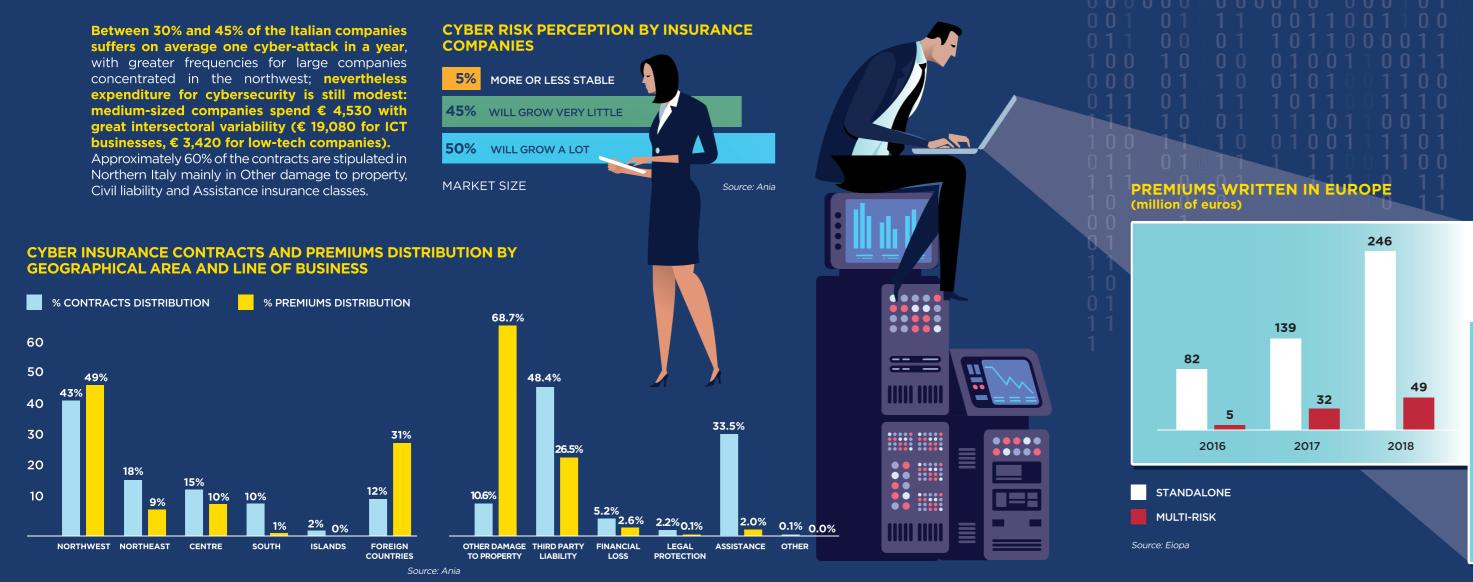


AVERAGE OF THE EU COUNTRIES ANALYZED

- Total health expenditure/GDP 9.9%
- Public health expenditure/GDP 7.3%
- Private health expenditure/GDP 2.7%
- "Out of pocket" expenditure/Total private expenditure 56%

106 INSURANCE PROTECTION AGAINST CYBER RISK


In the last few years the attention - on the part of institutions, the public opinion, the productive world and the insurance sector - has intensified on the growing importance of cyber risks and, with it, also the interest in possible instruments able to prevent, mitigate and transfer this type of risk. There is a shared opinion among experts that a role of primary importance can and must be carried out by cyber insurance.



Ania

CYBER RISK IN EUROPE 06

Upber risk is a phenomenon that knows no borders. The damage caused in the world by cyber-attacks is estimated between 100 and 1,000 billion dollars per year and affects the GDP of developed countries up to 1.6%. But awareness is growing – according to risk managers the Cyber incident ranks third among the most relevant threats. The most feared consequences by companies are the interruption of activities and the violation/theft of confidential and/or sensitive information.



Source: Accenture report on a sample of 355 large groups (2018)

145 +67% FROM 2014 AVERAGE NUMBER OF CYBER-ATTACKS IN ONE YEAR

07 COMPULSORY MOTOR THIRD PARTY LIABILITY (MTPL)

Compulsory motor third party liability is the most widespread form of insurance for the protection of damages that may occur when driving a vehicle. There are almost 45 million vehicles circulating in our country and, against a payment of premiums amounting to 13 billion, insurance companies employ little more than 4 billion to repair damaged vehicles, almost 5 billion to compensate the damages of individuals who suffer physical injuries (minor and/or serious), little less than 2 billion for family members of fatal accident victims and nearly 3 billion for carrying out their activities. In our country, road traffic risk varies depending on the territory, both for the average number of accidents that occur and for the relative average compensation; this is why there is a corresponding difference between the average premiums paid by the insured.

8.°%	7. °%	6. ⁸ %	6. ² %	6. ¹%	5 .9%	5.°%	5. 9%	5. ⁸ %	5.4%	5. ⁴ %	5. ² %	5. ² %	5.°%	5.°%	4. ⁹ %	4. ⁹ %	4. 7%	4. 7%	4. ⁵ %	4.1%
€4,582	€4,547	€3,750	€4,824	€4,372	€4,556	€4,186	€4,048	€4,073	€4,979	€4,853	€4,377	€4,366	€4,255	€5,425	€4,995	€4,103	€5,967	€5,314	€4,789	€4,827
AVERAGE DAMAGE COMPEN- SATION																				
€526 AVERAGE PREMIUM	€448	€424	€462	€390	€406	€370	€373	€366	€417	€413	€370	€379	€316	€405	€300	€341	€420	€376	€329	€321
CAMPANIA (build (build outo outo outo outo	LAZIO	LIGURIA	TOSCANA	SICILIA	ITALY			SARDEGNA	PUGLIA	EMILIA ROMAGNA	ABRUZZO	UMBRIA	MOLISE	MARCHE	VALLE D'AOSTA	TRENTINO ALTO ADIGE	CALABRIA	VENETO	BASILICATA	FRIULI VENEZIA GIULIA
Data year .	2019																			

Ania

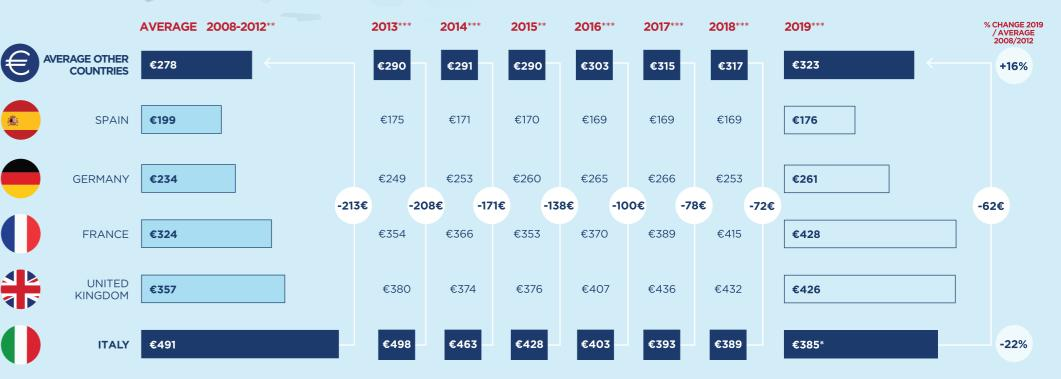
Ania

MTPL AND AVERAGE PRICES: 07. A EUROPEAN COMPARISON

he gap between average Italian premiums and those of the other main countries is further decreasing for MTPL insurance. If in fact, Italian policies between 2008 and 2012 were 213 euros more expensive than the average in Germany, France, Spain and the United Kingdom, in 2015 the gap had narrowed to 138 euros and then gradually reached just over 60 euros by the end of 2019.

MTPL AVERAGE PRICES

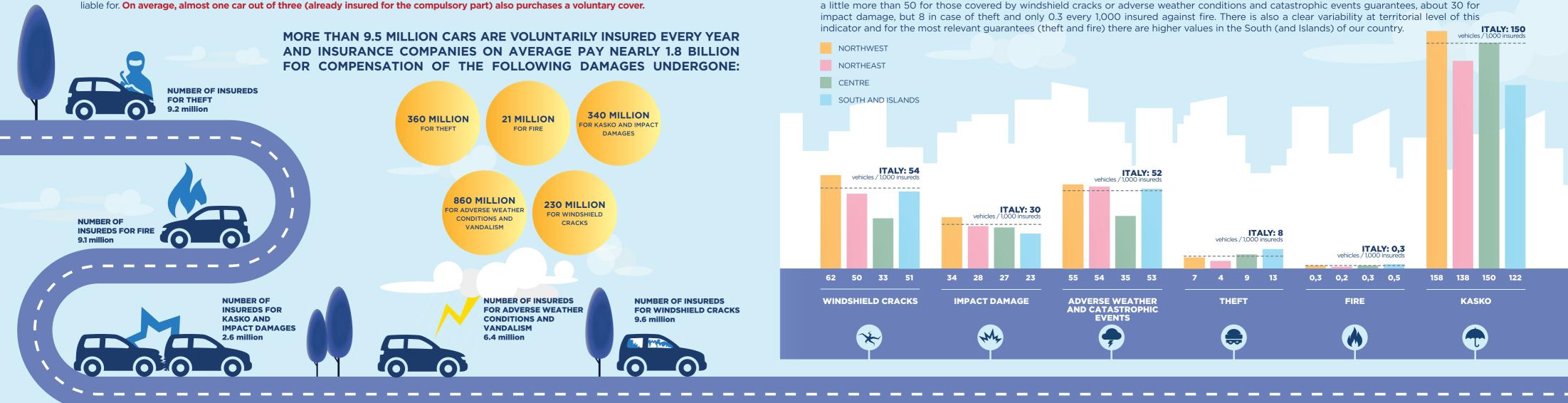
Premiums and taxes total devided by the number of insured vehicles



The slight differences between the premium in Italy in this chart and the premium resulting from the IVASS IPER survey arise mainly from the fact that IVASS takes into consideration only private motor vehicles*
Source BCG - Documento Finale Confronto sul Mercato RCA in Europa*
ANIA elaborations on Insurance Europe and Eurostat data***

08 MOTOR INSURANCE FOR ACCESSORY GUARANTEES

Motor insurance is not exclusively compulsory. There are many guarantees that are purchased on a voluntary basis to protect one's own vehicles in case of theft, fire, damages arising from adverse weather conditions or vandalism, windshield cracks or impact damages (kasko) for which people are liable for. On average, almost one car out of three (already insured for the compulsory part) also purchases a voluntary cover.



HOW THE PROBABILITY OF INCURRING A DAMAGE COVERED BY **08** DIFFERENT ACCESSORY CAR GUARANTEES VARIES IN ITALY

he chance of being subject to damage covered by the various accessory car guarantees has very different values among the various guarantees protecting the vehicle: in 2019, in Italy, about 150 vehicles for every 1,000 insured were compensated for damage covered by kasko guarantees, a little more than 50 for those covered by windshield cracks or adverse weather conditions and catastrophic events guarantees, about 30 for

09 INSURANCE AND ITS CONTRIBUTION TO PUBLIC FINANCE

THE INSURANCE SECTOR IS ONE OF THE MAIN TAXPAYERS OF THE STATE, AS WELL AS TAX WITHHOLDING AGENT FOR THE COLLECTION OF SOME IMPORTANT TAXES

One of the factors that stresses how important the activity of the insurance sector is, is the role it plays as taxpayer and withholding agent on behalf of the Revenue Agency, as is the case for the tax on insurance premiums. On average, insurance companies pay over 12.7 billion euros per year for the State coffers. Taxes on MTPL premiums for provinces: **2.1 BILLION**

National contribution to the Healthcare Service for MTPL line of business: **1.4 BILLION**

> Corporate income taxes (average of the last 5 years): **1.8 BILLION**

> > Taxes* on life provisions: **2.9 BILLION**

Taxes on

premiums other than MTPL:

4.3 BILLION

Regional taxes on net production: **0.2 BILLION**

> * The stock of advance taxes on life provisions not yet compensated accounts for nearly 9.4 billion euros



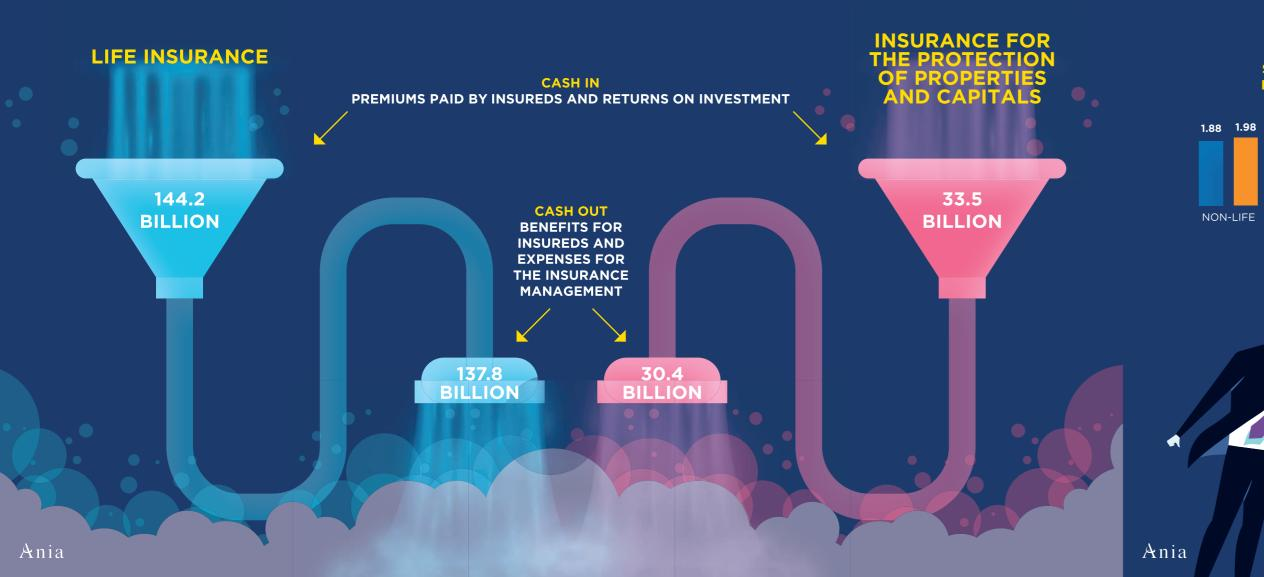
TOTAL TAXES 12.7 BILLION PER YEAR

THE ACTIVITIES OF INSURANCE COMPANIES GUARANTEE MONETARY RESOURCES FOR NEARLY 1.5 MILLION EUROS PER HOUR

THE SOUNDNESS OF THE ITALIAN **INSURANCE BUSINESS**

Despite a difficult economic and financial scenario, especially since the serious crisis that began over a decade ago, Italian insurers managed to maintain satisfactory profitability and excellent capital soundness.

The solvency indicators, four years after the introduction of the new Solvency II regime, remained well above the levels of security, in line with the European average.

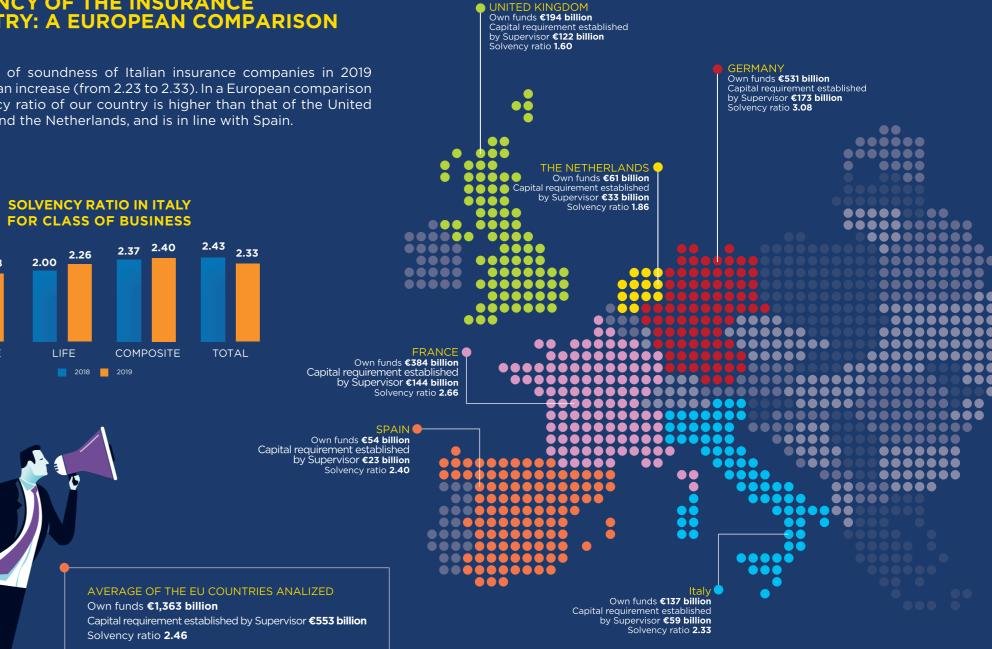


2.00

LIFE

SOLVENCY OF THE INSURANCE INDUSTRY: A EUROPEAN COMPARISON

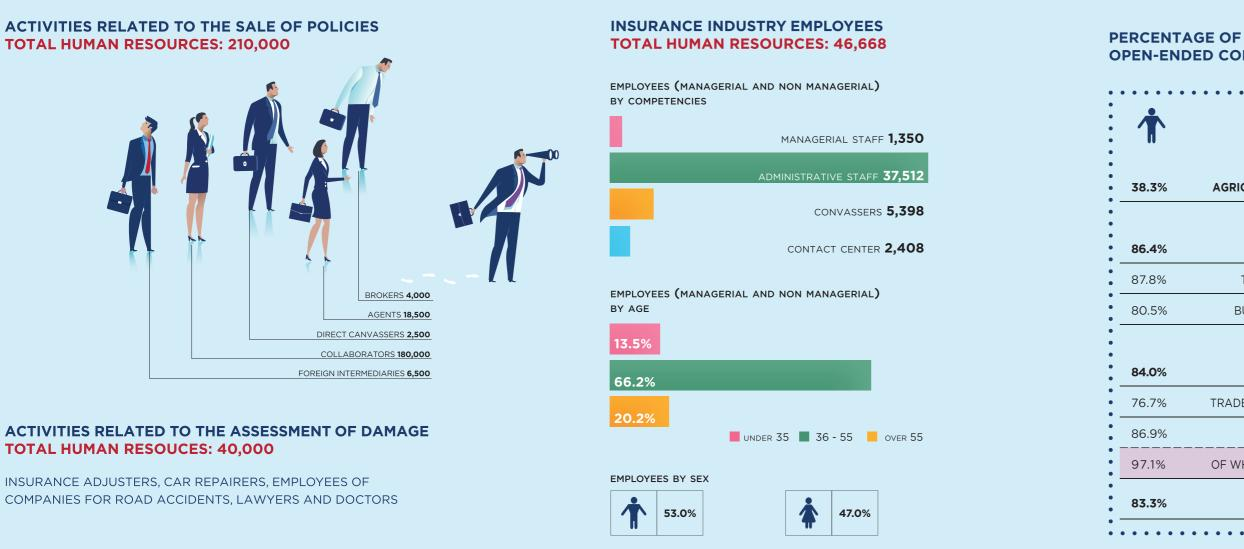
he level of soundness of Italian insurance companies in 2019 registered an increase (from 2.23 to 2.33). In a European comparison the solvency ratio of our country is higher than that of the United Kingdom and the Netherlands, and is in line with Spain.



Source: Ania elaborations on ElOPA data, fourth guarter 2019: for Italy, elaborations on annual data.

1 INSURANCE AND THE HUMAN RESOURCES

he insurance sector provides employment to almost 50,000 employees. If we also consider the collaborators, we employ **about 300,000 units**, almost 210,000 belonging to the distribution networks. In particular, the human resources working for insurance companies, in almost stable numbers even in the years of serious crisis, are the ones with the highest percentage of open-ended contracts in comparison to all other sectors.



HOW STABLE IS EMPLOYMENT IN THE INSURANCE INDUSTRY COMPARED TO OTHER SECTORS OF THE LABOUR MARKET

OPEN-ENDED CONTRACTS ECONOMIC SECTORS • 38.3% AGRICOLTURE, FORESTRY, FISHERY 27.0% 86.4% INDUSTRIES OF WHICH: 86.0% . 87.8% THE INDUSTRIAL SECTOR 85.9% • 80.5% **BUILDING CONSTRUCTIONS** 88.0% 83.1% 84.0% SERVICES OF WHICH: • 76.7% TRADE, HOTELS AND RESTAURANTS 74.0% • 86.9% 85.8% OTHER SERVICES _____ . _____ • 97.1% OF WHICH THE INSURANCE SECTOR 97.1% 83.3% TOTAL SECTORS 82.7%

HISTORICAL EVOLUTION OF EMPLOYEES IN THE INSURANCE SECTOR



12 HOW CUSTOMERS PURCHASE AN INSURANCE COVER

An insurance policy can be purchased in many different ways. For almost no other product or service are there so many offers to bring the customer into contact with the potential insurance cover provider. Each category of distributor has peculiar characteristics aimed at offering and explaining the types of guarantees to its consumers, thus putting them in a position to choose the covers that are most appropriate and convenient for them.

% BREAKDOWN OF LIFE AND NON LIFE PREMIUMS PER DISTRIBUTION CHANNEL



*Premiums generated by Brokers but presented to Agents

% BREAKDOWN OF PREMIUMS PER DISTRIBUTION CHANNEL IN THE MAIN SECTORS OF INSURANCE ACTIVITY

The percentage shares of brokers have been revised and estimated on the basis of premium volume actually collected through this channel but conveved through agents

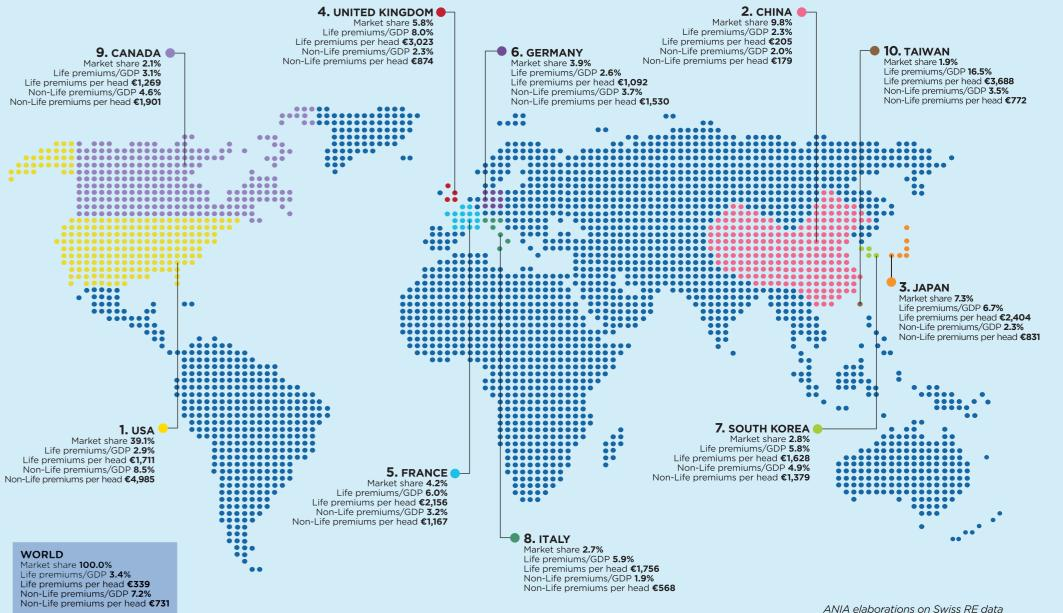
13 **INSURANCE WORLDWIDE**

he Italian insurance market ranks fourth in Europe and eighth in the world for **premium** collection. In 2019 the total Italian insurance business turnover was equal to over 140 billion (34 billion in non-life and 106 billion in life classes), with an incidence of 7.8% on the domestic GDP.

WORLD PREMIUMS €5,622 BILLION (+2.3%)

OF WHICH

LIFE: €2.605 BILLION (+1.2%) NON LIFE: €3.016 BILLION (+3.4%)



Ania

THE WORLD'S FIRST 10 COUNTRIES PER PREMIUM COLLECTION 13

14 LETTER OF THE PRESIDENT

his year's edition of "Allont**Ania**mo i rischi, rim**Ania**mo protetti" finds our Country crushed by a healthcare and economic crisis caused by the Coronavirus pandemic. At a time when everyone's attention is focused on the scenarios that lie ahead in the immediate future, reporting on the work of our industry in the past year may appear to be an exercise of limited usefulness. However, the intrinsic nature of our business has shown us on a number of occasions how essential the work done in the past is to deal with uncertain events in the future. Even in these exceptional circumstances, the insurance industry is demonstrating its resilience, confirming that prudent behavior and good practices can provide protection from even the most unpredictable events. The dramatic events of these months have also highlighted several critical aspects of our country's system. I would like to focus on three of these.

The first one has already been addressed extensively in the past and it concerns our **healthcare system**. We have witnessed acts of daily heroism on the part of medical and nursing staff in tackling the crisis. Unfortunately, structural limits have also emerged, often linked to the constraints imposed by public accounts and the resources that can be dedicated to sustaining healthcare. For years ANIA has promoted a reform of the financing model of this strategic sector that, while preserving its universalistic nature, would allow everyone to continue to benefit from effective and quality health services. It is necessary to integrate into the healthcare system, under a public direction, the private sector in order to make more resources available and increase overall efficiency.

The second aspect is the need for an efficient **pandemic risk insurance management system**. At European level, associations and insurance companies in various countries are studying the feasibility of mixed national public-private schemes that can counter the effects of risk for the benefit of companies and families. At national level, we have set up in ANIA a committee of eminent experts with the aim of identifying possibilities and methods, in a perspective of public-private cooperation, to cover, also with insurance instrument, certain effects that possible future pandemics could produce, in terms of damage or new services needed, to individuals, families and businesses.

In conclusion, I would like to highlight how the social distancing measures have made it necessary to adopt new organizational models in order to allow the continuation of remote working. However, the massive use of digital platforms has increased the vulnerability of systems to **cyber-attacks**. Cyber risk is rising to the top for all stakeholders involved and there is much debate on what measures should be taken to mitigate its consequences. Insurance against this type of risk can play a major role in its management, but the market, for various reasons, is still underdeveloped. In this case as well it would be useful to make a collective effort to address this new threat in an organic way as this threat is destined, unfortunately, to increase its importance.

Maria Bianca Farina Presidente ANIA





Via di San Nicola da Tolentino, 72 00187 Rome T +39 06 326881

Research and Studies studistatistici@ania.it - www.ania.it